Pleasant Valley Elementary School

2023-2024 SCHOOL PERFORMANCE PLAN



Student Success Goal

By the next Smarter Balance Assessment (SBAC), 5th grade students who scored 3's and 4's in Math on the 2022-2023 SBAC Assessment will increase their student growth percentiles above the 50th percentile.

To support students to achieve this goal, we will:

- 1. Hire an intervention teacher.
- 2. Train students and staff on the implementation and use of i-Ready (diagnostic assessment and i-Ready MyPath).
- 3. Identify specific above grade level students using the i-Ready Diagnostic Assessment.
- 4. Learning Facilitator and Intervention Teacher will build a schedule to support 5th grade Math Instruction.

Student, Staff, and Family Partnerships Goal

100% of classrooms will receive updated anti-bullying lessons (and cyber-bullying) from our guidance counselor.

To support students and families to achieve this goal, we will:

1. Conduct class anti-bullying lessons in all classrooms.

Resources for Parents and Families

Quick Tips for Parents and Families

Get involved! Contact Pleasant Valley ES for information about volunteering at our school.

Stay connected! Let the front office know if your phone number, email, or home address has changed.

Know your child's teachers! We are here to support your child's learning journey.

Resource Links

Infinite Campus Parent Portal

See your child's grades, assignments, attendance information and important updates

www.washoeschools.net/ICparent

Family Resource Centers

Basic needs assistance, resource referrals, and help with accessing services like SNAP

www.washoeschools.net/FRC

Care Solace

Free and confidential help to access mental health care providers in your community

www.washoeschools.net/Care

Pleasant Valley Elementary

2022-2023



OUR WCSD PROMISE

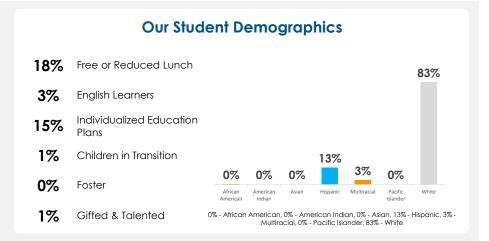
We will know every student by NAME, STRENGTH AND NEED so they graduate prepared for the future they choose and we will deliver on this promise in partnership with our

FAMILIES and COMMUNITY.



Total Enrollment

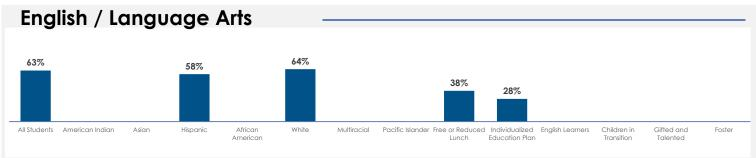
350



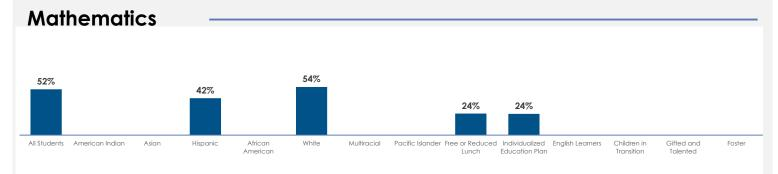


Smarter Balanced Assessment Percent Achieving 'At or Above' Standard





English / Language Arts: Percentage achieving "At or Above" standard (2022-2023): 63% - All Students, * - American Indian, * - Asian, 58% - Hispanic, * - African American, 64% - White, * - Multiracial, * - Pacific Islander, 38% - Free or Reduced Lunch, 28% - Individualized Education Plan, * - English Learners, * - Children in Transition, * - Gifted and Talented, * - Foster




Mathematics: Percentage achieving "At or Above" standard (2022-2023): 52% - All Students, * - American Indian, * - Asian, 42% - Hispanic, * - African American, 54% - White, * - Multiracial, * - Pacific Islander, 24% - Free or Reduced Lunch, 24% - Individualized Education Plan, * - English Learners, * - Children in Transition, * - Gifted and Talented, * - Foster



52%

Percentage of students achieving 'At or Above' Standard



10%

Percentage of students missing 10% or more of school days

Scan to see more data!



^{*} Data are intentionally left blank when the student population that makes up the data point are less than 10 (N < 10).